

# Medical Reciprocating Piston Air Compressor System with Premium NFPA Controls

# Specification

#### General

The Powerex Skid Mount Medical Air System is designed to provide medical breathing air for hospital and medical institutions. This system meets NFPA 99 requirements for Risk Category 1 systems. Each system is completely tested before shipment and includes:

- Multiple oil-less reciprocating air compressors and associated equipment.
- Corrosion resistant air receiver.
- Redundant medical desiccant air dryers with purge control.
- Medical control panel.
- Dew point and CO monitors.

The only field connections required will be system intake, exhaust, and power connection at the control panel. All interconnecting piping, wiring, and vibration isolation pads are included with the system.

# **Oil-less Reciprocating Piston Compressor Pump**

Each compressor shall be belt-driven reciprocating, Single-Stage (1-3HP), Two-Stage (5-15 HP), single acting, air-cooled oil-less design with no oil needed for operation.

- Main bearings shall be permanently sealed and the wristpin bearings shall be lip sealed and field serviceable.
- Pistons shall be constructed of a heat rejecting composite graphite material with PTFE base resin rings. Piston rings shall have a minimum life of 10,000 run hours.
- Compressor design shall also include stainless steel valves with PTFE coated aluminum die-cast valve plates, precision bore die-cast anodized aluminum cylinders, and anodized inter-stage intercooler(s). Compressors shall utilize a dual cooling system which consists of a radial flow fan, and flywheel that are attached to the compressor pumps crankshaft. All 7.5, 10, and 15 HP model compressors shall have spring type vibration isolation mounts.
- Each compressor shall include a discharge check valve of brass construction, an ASME safety relief valve, intake and discharge flexible connectors, a solenoid valve discharge line unloader, an isolation valve, an air cooled aftercooler, a moisture separator with automatic drain, and a high discharge temperature shut down switch on each cylinder.

# Motor

Each compressor shall be belt driven by an ODP, NEMA construction motor. Belt guards that meet OSHA requirements shall be provided.

#### Air Receiver

The system shall include an ASME air receiver rated for 200 PSI MAWP. The tank shall be equipped with:

- A pressure gauge and a safety relief valve.
- A sight gauge.
- By-pass valves to allow tank isolation without system shutdown.
- An automatic electronic tank drain with manual override.

The receiver shall be internally lined with an FDA approved material for corrosion resistance.

#### **Intake Filters**

Duplex systems of 5 HP or below have individual pump filters. Otherwise, the medical air system shall include a dual inlet filter system with one filter on-line and one filter in reserve to enable servicing of the filter elements without shutting down any of the air compressors units or disrupting service to the facility. The inlet filter system shall be located on the compressor package and plumbed upstream of the compressor pumps.

## **Desiccant Air Dryers**

Each desiccant dryer shall be sized for the peak calculated system demand to provide a pressure dew point to meet NFPA 99 standards.

- Dryer controls shall include a re-pressurization cycle to prevent shocking of the desiccant bed prior to switching towers.
- An integral purge saving control system shall be provided and shall suspend the purge air loss during periods of low demand.
   When the dryer is in purge control mode, the tower switching valves shall not operate, and only one desiccant bank shall be online. Dryers continue to operate the switching valves in the fixed cycle.

## **Filtration and Pressure Reducing Station**

Each filter/dryer/regulator assembly shall be plumbed with bypass valves to enable service without disrupting air flow to the facility. Each assembly also includes a sample air port. The filtration systems consist of two stages of filtration.

- The first stage of filtration shall include dual pre-filters with element change indicators and automatic condensate drains, installed up-stream of the air dryers.
- The second stage shall include dual particulate filters with element change indicators installed downstream of the air dryers.
- A dual set of pressure reducing valves with pressure gauges shall be installed downstream of the final filters and shall be adjusted to an outlet pressure of 55 psig.

# **Premium NFPA Control Panel**

This control system provides automatic lead/lag sequencing and automatic alternation of all compressors in order to equalize the amount of usage among the available compressors. The Premium NFPA Control Panel shall include a gateway server card and all features listed below:

- UL508A listed control panel in a NEMA 12 enclosure with the following accessories for each pump: a HOA switch, a magnetic starter with 3 leg overload protection, a high temperature shutdown with audible and visual alarm, an hour meter and a compressor run light.
- A color touch screen panel which displays the operating status
  of the unit. The touch screen will display pump status, pump
  faults, pump run hours, system pressure, system alarms and
  service alert notifications for the pumps, dryers, dew point and
  CO monitors.

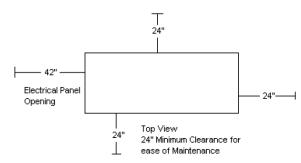


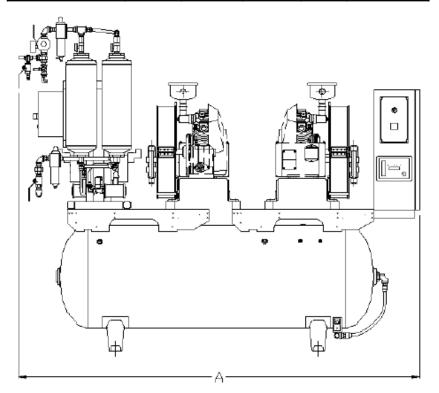


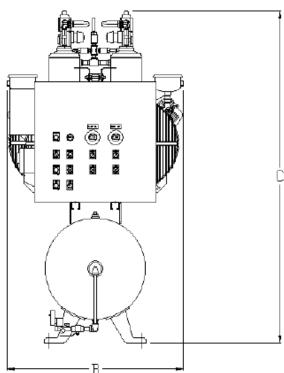
- Building automation communication gateway with BacNet® protocol and Web server features. Web server features include email notifications in case the system is in alarm or has achieved one of its maintenance intervals and requires service.
- Ethernet port for connection to BacNet® server or direct connection to facility Ethernet for viewing of system operations and status via device IP-address.
- PLC controller with control logic to start the lag compressor automatically if the lead compressor fails to operate, a reserve compressor in-use alarm with visual and audible alarms, and redundant control circuit transformers with visual indication of a main transformer failure.
- Dry contacts on a labeled terminal strip for remote alarm monitoring and an acknowledge pushbutton for horn silencing.
- Control logic to start the lag compressor automatically if the lead compressor fails to operate.
- Integrated dew point and carbon monoxide monitors. The touch screen will display dew point and CO readings and provide audible and visual high dew point and CO alarms.
- Dryer maintenance notifications and service alerts at set runhour intervals.



Dimensions									
Model	Dim. A	Dim. B	Dim. C	Inlet	Outlet				
MTD0103	64" 29"		61"	3/4"	1/2"				
MTD0203	65"	32"	48"	3/4"	1/2"				
MTD0303	67"	32"	48"	3/4"	1/2"				
MTD0304	73"	35"	52"	3/4"	1/2"				
MTD0504	73"	36"	56"	1"	1/2"				
MTD0505	0505 80" 4		61"	1"	1/2"				







Medical Reciprocating Piston Tankmount Duplex with Premium Controls										
Model	el HP	ICFM @ 50 PSIG <sup>1</sup>	SCFM @ 50 PSIG <sup>1</sup>	Tank Size (gal)	BTU/Hr <sup>2</sup>	dB(A) Level <sup>3</sup>	System F.L.A.			System
Model							208V	230V	460V	Weight (lbs)
MTD0103	1 (2)	4.1	3.4	80	2,545	71	10.2	9.2	5.6	710
MTD0203	2 (2)	9.4	8.3	80	5,090	71	13.9	13.6	7.8	750
MTD0303	3 (2)	13.1	11.3	80	7,635	71	20	18.2	10.1	775
MTD0304	3 (2)	13.1	11.3	120	7,635	71	20	18.2	10.1	825
MTD0504	5 (2)	19.0	18.6	120	12,725	75	30.4	27.6	14.8	930
MTD0505	5 (2)	19.0	18.6	200	12,725	75	30.4	27.6	14.8	1,050

# Notes:

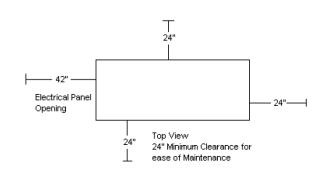
- 1 ICFM and SCFM values @ 50 PSIG are shown with one compressor in reserve per NFPA 99.
  - \*Powerex recommends using performance ratings in SCFM (Standard Cubic Feet per Minute) when sizing medical air systems.
  - \*ICFM is standardly defined within the Medical Air Compressor Industry.
- 2 BTU/Hr levels are shown with reserve pump(s) on standby.
- 3 dB(A) levels are shown with one pump in reserve per NFPA 99.
- 4 3 Year Limited Warranty.

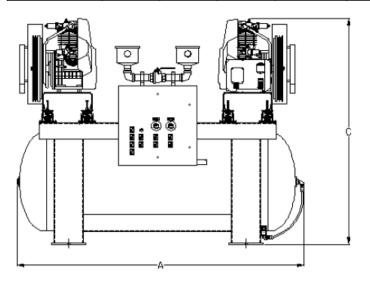


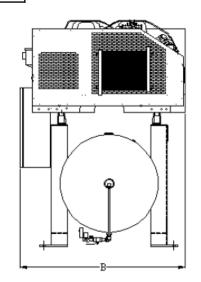
# Medical Reciprocating Piston Tankmount Duplex with Premium Controls

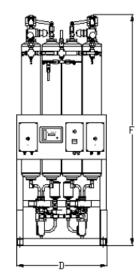
I		ns					
	Model	Dim. A	Dim. B	Dim. C	Dryer Inlet	Dryer Outlet	
	MTD0756	87"	51"	69"	1 ½"	1/2"	
	MTD1006 87" MTD0303 87"		51"	69"	1 ½"	1/2"	
I			51"	69"	1 ½"	3/4"	

	Dryer Skid Dimensions								
Model	Dim. A	Dim. B Dim. C		Dryer Inlet	Dryer Outlet				
MTD0756	29"	18"	65"	1/2"	3/4"				
MTD1006	TD1006 29"		65"	1/2"	3/4"				
MTD0303 29"		18"	73"	3/4"	1"				









Medical Reciprocating Piston Tankmount Duplex with Premium Cor								um Contr	ols		
ı	Model HP	ШΩ	HP ICFM @ 50 PSIG <sup>1</sup>	SCFM @ 50 PSIG <sup>1</sup>	Tank Size (gal)	BTU/Hr <sup>2</sup>	dB(A) Level <sup>3</sup>	System F.L.A.			System
		ПР						208V	230V	460V	Weight (lbs)
	MTD0756	7.5 (2)	27.3	29.0	240	19,088	76	42	38.2	20.1	1,675
	MTD1006	10 (2)	34.8	36.2	240	25,450	76	56	50.8	26.4	1,825
	MTD0303	15 (2)	55.4	50.9	240	38,175	79	84.2	76.4	39.2	1,925

# Notes:

- 1 ICFM and SCFM values @ 50 PSIG are shown with one compressor in reserve per NFPA 99.
  - \*Powerex recommends using performance ratings in SCFM (Standard Cubic Feet per Minute) when sizing medical air systems.
  - \*ICFM is standardly defined within the Medical Air Compressor Industry.
- 2 BTU/Hr levels are shown with reserve pump(s) on standby.
- 3 dB(A) levels are shown with one pump in reserve per NFPA 99.
- 4 3 Year Limited Warranty.