

7

6

8

NDTE: SYSTEM DESIGNED IN COMPLIANCE WITH US NFPA'99, LATEST EDITION.

4

З

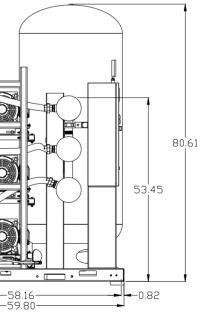
2

					\perp			
REV	ZONE		REVISION		DATE	ECN	NAME	СНКД
B-1	ALL	REL	3/2/15	PXEC0057	JBE	AEK		
C-1	ALL	REVISED BUILD/	10/30/15	PXEC0093	AEK	GES		
D-1	ALL	COR	4/5/16	PXEC0139	GES	DMS		
D-5	2 ALL	co	4/7/16	PXEC0139	MJD	GES		
E-1	2 B4 2 C6 1 ALL 1 ALL	CE ADDED NOTE ADDED OUTLIN	01/11/17	PXEC0167	U LM	GES		
			JPDATED INLET TREE					

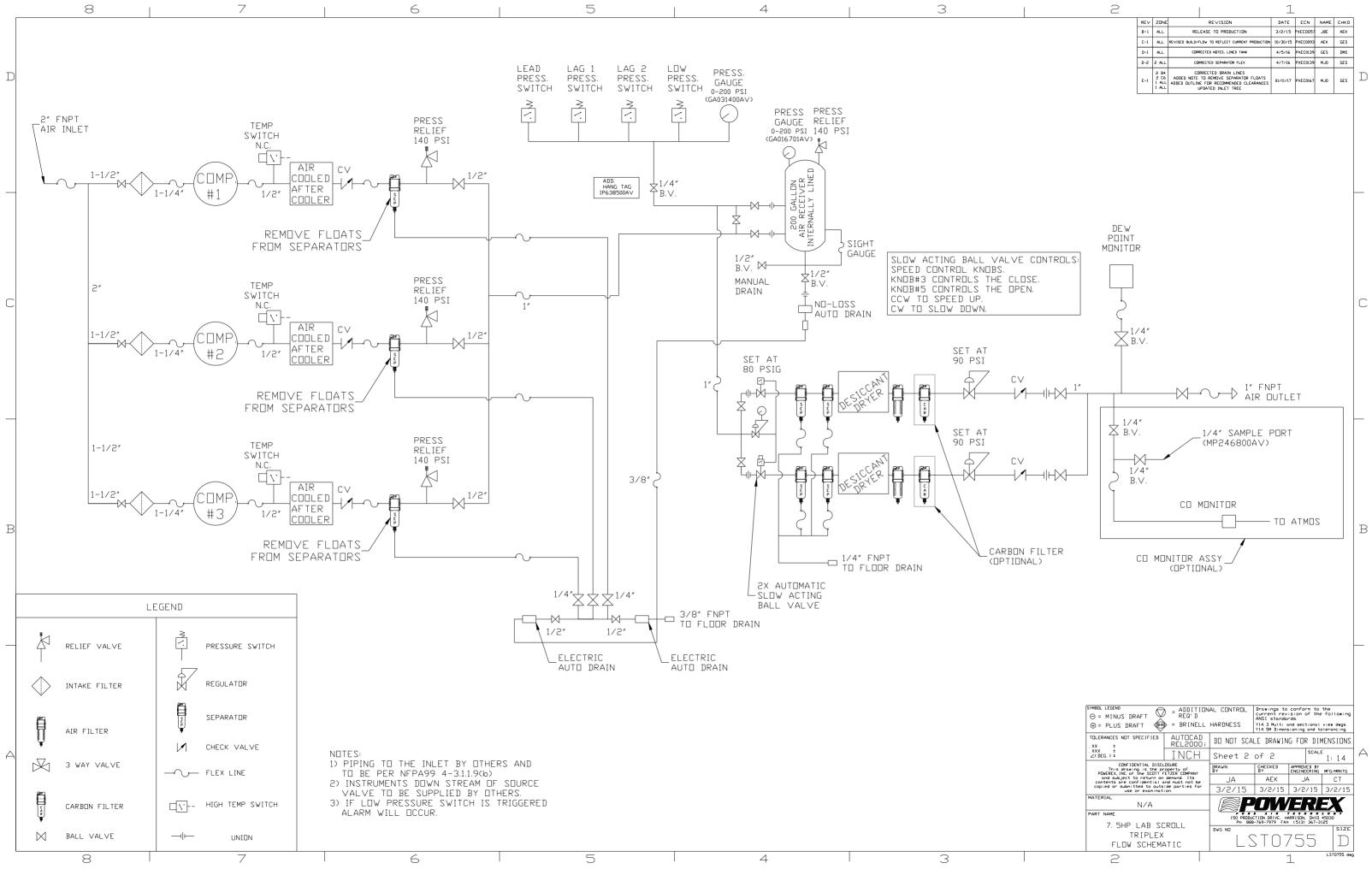
 \mathbb{D}

С

В



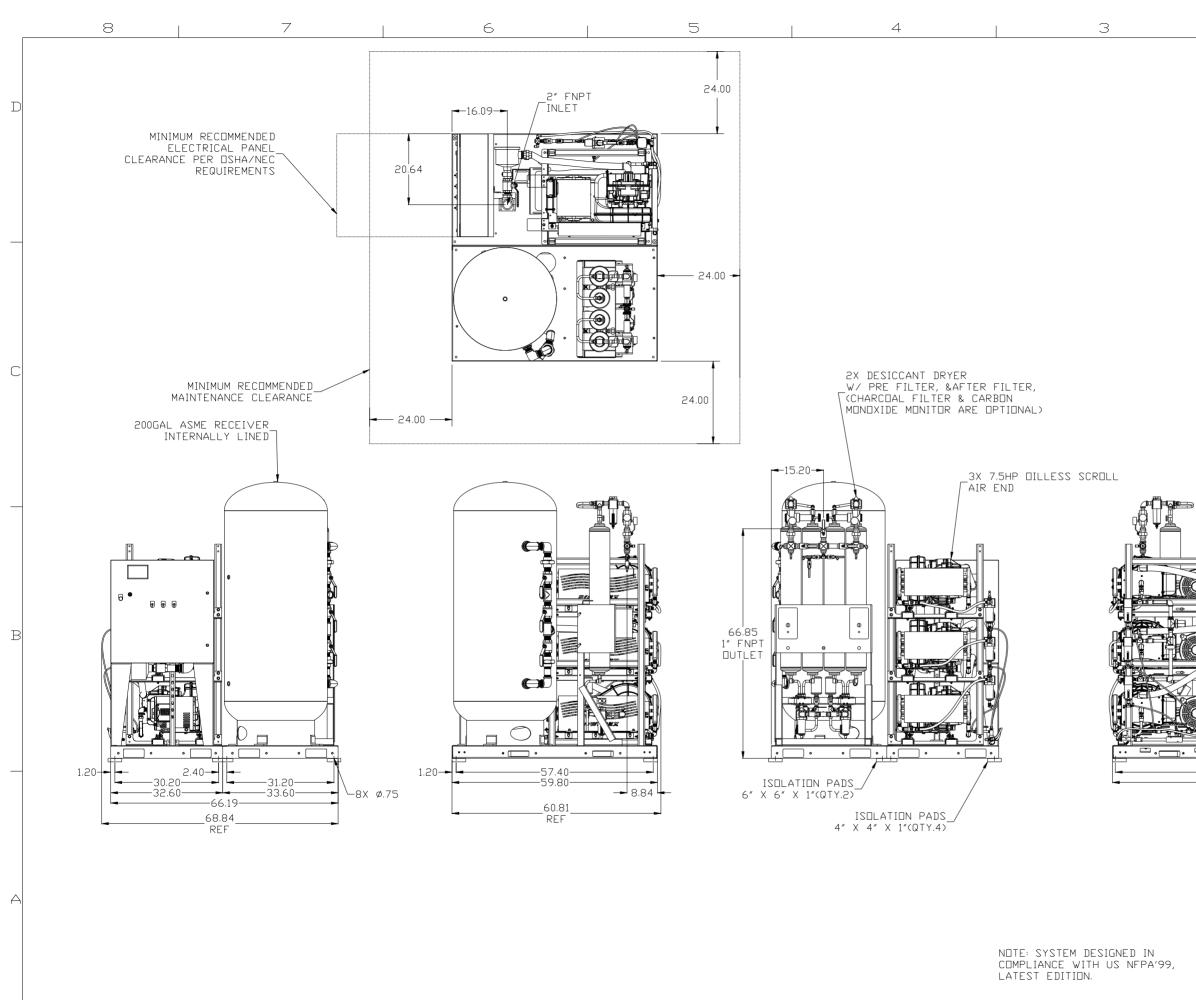
SYMBOL LEGEND ⊖ = MINUS DRAFT ⊕ = PLUS DRAFT	REQ'D	HARDNESS	Drawings to current rev ANSI standar	ision (°ds.	of the	following		
H = PLUS DRAFT	P - DRINELL	HARDINE 33	HARDNESS Y14.3 Multi and sectional view dwgs. Y14.5M Dimensioning and tolerancing					
TOLERANCES NOT SPECIFIED	AUTOCAD REL2000;	DO NOT SCA	LE DRAWIN	G FOF	R DIN	MENSIONS		
. XXX ± ∠(DEG.) ±	INCH	Sheet 1	of 2		SCALE	1:14	A	
This drawing is the pr	CONFIDENTIAL DISCLOSURE This drawing is the property of PDWEREX.INC. of the SCOTT FETZER COMPANY			APPROV		MFG/MRKTG		
and subject to return on contents are confidential of	JBE	AEK	JA		CT			
	copied or submitted to outside parties for use or examination.			3/2	/15	3/2/15		
MATERIAL N/A		OW			EX			
TRIPLEX LAB S		TION DRIVE, H						
	DWG ND				SIZE	1		
7.5HP. 200GAL. DUPLEX DESIG	LS	STO7	75	5				
2		•	-	1		LST0755. dwg	,	



^		1	
1	_	~	

REV	ZONE		REVISION		DATE	ECN	NAME	СНКД
B-1	ALL	REL	EASE TO PRODUCT	3/2/15	PXEC0057	JBE	AEK	
C-1	ALL	REVISED BUILD/F	LOW TO REFLECT CUR	10/30/15	PXEC0093	AEK	GES	
D-1	ALL	CORF	RECTED NOTES, LINED	4/5/16	PXEC0139	GES	DMS	
D-5	2 ALL	CD	RRECTED SEPARATOR FI	4/7/16	PXEC0139	MJD	GES	
E-1	2 B4 2 C6 1 ALL 1 ALL	ADDED NOTE ADDED OUTLIN	RRECTED DRAIN LIN TO REMOVE SEPARA E FOR RECOMMENDE APDATED INLET TRE	ATOR FLOATS D CLEARANCES	01/11/17	PXEC0167	MJD	GES

SYMBDL LEGEND ⊖ = MINUS DRAFT ⊕ = PLUS DRAFT	Drawings to current rev ANSI standar Y14.3 Multi o Y14.5M Dimensi	ision (°ds. .nd sec:	of the tional	following view dwgs.			
TOLERANCES NOT SPECIFIED	DO NOT SCALE DRAWING FOR DIMENSIONS]	
. XXX ± ∠CDEG. > ±	INCH	Sheet 2	of 2		SCALE	1:14	A
CONFIDENTIAL DISCL This drawing is the pr POWEREX.INC. of the SCOTT F	DRAWN BY	CHECKED BY	APPRDV ENGINE		MFG/MRKTG		
and subject to return on contents are confidential a	JA	AEK	J	A	СТ		
	copied or submitted to outside parties for use or examination.			3/2	/15	3/2/15	1
MATERIAL N/A		OW			EX		
7. 5HP LAB SC		TION DRIVE, H	RRISON,	DHID			
TRIPLES	DWG ND				SIZE	1	
FLOW SCHEMA	LS	STO7	75	5	D		
2			-	1		LST0755. dwg	0



З

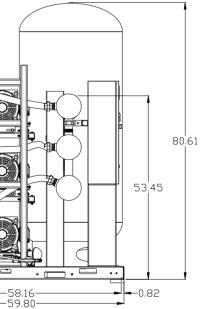
2

		1			
ZONE	REVISION	DATE	ECN	NAME	СНКД
ALL	RELEASE TO PRODUCTION	3/2/15	PXECO057	JBE	AEK
ALL	REVISED BUILD/FLOW TO REFLECT CURRENT PRODUCTION	10/30/15	PXEC0093	AEK	GES
ALL	CORRECTED NOTES, LINED TANK	4/5/16	PXEC0139	GES	DMS
2 ALL	CORRECTED SEPARATOR FLEX	4/7/16	PXEC0139	MJD	GES
2 B4 2 C6 1 ALL 1 ALL	CORRECTED DRAIN LINES ADDED NDTE TO REMOVE SEPARATOR FLOATS ADDED DUTLINE FOR RECOMMENDED CLEARANCES UPDATED INLET TREE	01/11/17	PXEC0167	DCW	GES
	ALL ALL 2 ALL 2 B4 2 C6 1 ALL	ALL RELEASE TO PRODUCTION ALL REVISED BUILD/TLDW TO REFLECT CURRENT PRODUCTION ALL CORRECTED NOTES, LINED TANK 2 ALL CORRECTED SEPARATOR FLCX 2 B4 CORRECTED DRAIN LINES 2 C6 ADDED NOTE TO REMOVE SEPARATOR FLDATS 3 ALL ADDED DUTIEN FOR RECOMPLIED CLEARANCES	ALL RELEASE TO PRODUCTION 3/2/15 ALL REVISED BUILD/LDV TO REFLECT CURRENT PRODUCTION 10/30/15 ALL CORRECTED NOTES, LINED TANK 4/5/16 2 ALL CORRECTED SEPARATOR FLEX 4/7/16 2 B4 CORRECTED DRAIN LINES 4 2 C6 ADDED NOTE TO REMOVE SEPARATOR FLDATS 01/11/17	ALL RELEASE TO IRCDUCTION 3/2/15 PXEC0057 ALL REVISED BUILD/LOV TO REFLECT CARENT PRODUCTION 10/30/15 PXEC0093 ALL CORRECTED NOTES, LINED TANK 4/5/16 PXEC0139 2 ALL CORRECTED STRARTOR FLEX 4/7/16 PXEC0139 2 B4 CORRECTED DRAIN LINES 4/7/16 PXEC0139 2 B4 CORRECTED DRAIN LINES 10/10/17 PXEC0167	ALL RELEASE TO PRODUCTION 3/2/15 KEC0007 JBE ALL REVISED BUILD/FLOW TO REFLECT CURRENT PRODUCTION 10/30/15 PAEC0003 AEK ALL CORRECTED MOTES. LINED TANK 4/5/16 PAEC0139 GES 2 ALL CORRECTED SEPARATOR FLEX 4/77/16 PAEC0139 MJD 2 B4 CORRECTED DRAIN LINES 2 C6 ADDED NOTE TO REMOVE SEPARATOR FLDATS 0/11/17 PAEC0167 MJD

D

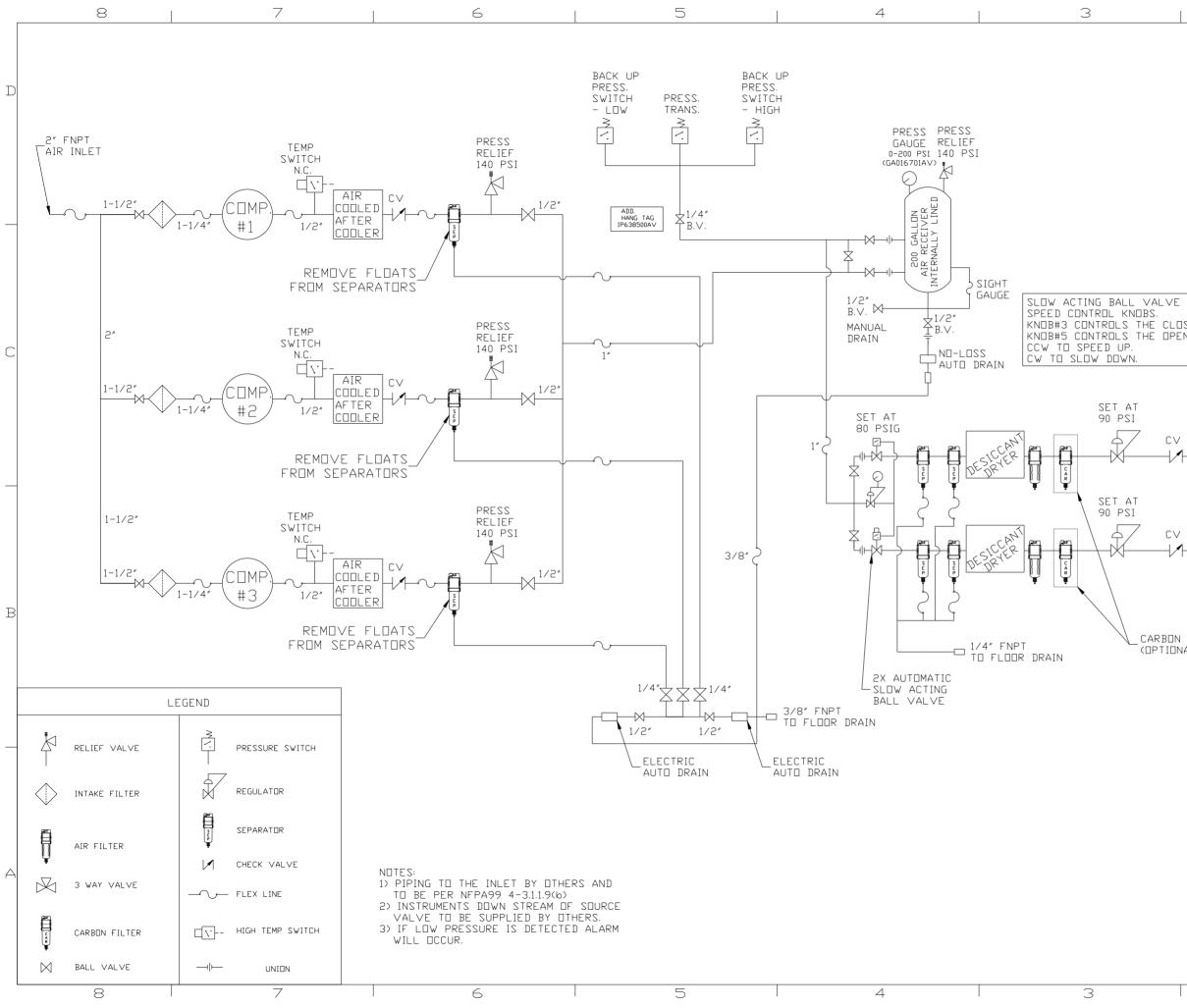
С

В



SYMBOL LEGEND ⊕ = PLUS DRAFT (BH) = BRINELL HARDNESS Y14.3 Multi and sectional view dwgs. Y14.5M Dimensioning and tolerancing TOLERANCES NOT SPECIFIED AUTOCAD xx ± DD NDT SCALE DRAWING FOR DIMENSIONS XX ± XXX ± ∠(DEG.) ± INCH SCALE Sheet 1 of 2 1:14 CDNFIDENTIAL DISCLDSURE This drawing is the property of PUMEREX, NIC. of the SCDIT FEIZER COMPANY and subject to return on denand. Its contents are confidential and nust not be copied or submitted to outside parties for use or examination. CHECKED APPROVED BY BY ENGINEERING MFG/MRKTG AEK JA CT DRAWN BY JBE 3/2/15 3/2/15 3/2/15 3/2/15 ATERIAL POWERE) N/A ART NAME 150 PRODUCT TRIPLEX LAB SCROLL 5HP. 200GAL. BASEMOUNT ST07 DUPLEX DESICCANT 2

1



	2			I			1				
		REV B-1	ZONE		RE∨ISION E TO PRODUCTION		DATE 3/2/15	ECN PXEC0057	NAME JBE	CHK D AEK	
		C-1	ALL		TO REFLECT CURRENT PRO	DUCTION	10/30/15	PXEC0093	AEK	GES	
		D-1 D-2	ALL 2 ALL		D NOTES, LINED TANK		4/5/16	PXEC0139 PXEC0139	GES	DMS GES	
		р-е Е-1	2 B4 2 C6 1 ALL 1 ALL	CORREC ADDED NOTE TO F ADDED DUTLINE FO	TED DRAIN LINES REMOVE SEPARATOR FL R RECOMMENDED CLEAF ED INLET TREE	DATS RANCES	01/11/17	PXEC0139	MJD	GES	D
				INTERN INTERN	IAL TO JL PANEL						
E CONTROLS: .OSE. 2°EN.		2									
		∕4″ ∨.				FNI R []	P T IUTLE	T			
∨ ¶1 HX	- 1)	× × × × × × × × × × × × × ×			/4" SAMPL MP2468004 NITOR	10)		λτΜ⊡:	S		В
N FILTER JNAL)	(CD	10M	NITOR AS (optiona							
	MATERIAL	ECIFI	DISCLO he pro DIT FE ial an outsic inatic	perty of TZER COMPANY demand. Its d must not be de parties for	HARDNESS DD NOT SCAL Sheet 2 BRAWN JA 3/2/15	ANSI S Y14.31 Y14.5M OF 2 GHECK AE 3/2	standard Multi and Dimensic RAWING 2 EED A EED A E X 715	FOR D SCA PPROVED E NGINEERIN JA 3/2/15	IMENS IMENS IMENS IMENS IMEG I I I I I I I I I I I I I I I I I I I	dings. Inc.ing IDNS 14 MRKTG CT 2/15	А
	PART NAME 7. 5HP L	_AB	SCF	ROLL	150 PRODUC Ph: 888-	TION DR 769-79	1VE, HARF 79 FAX:	(513) 367	-3125	SIZE	

TRIPLEX

FLOW SCHEMATIC

2

 \mathbb{D}

ST0755 dw

755

 $\cup \overline{7}$

_S